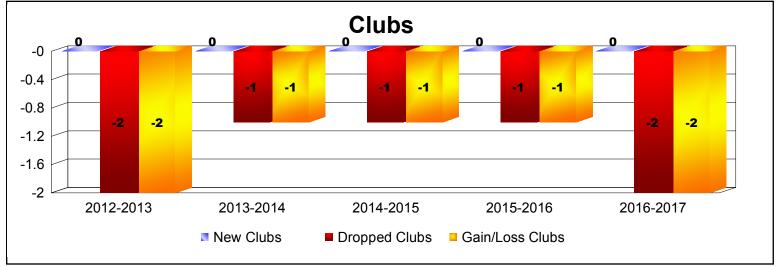
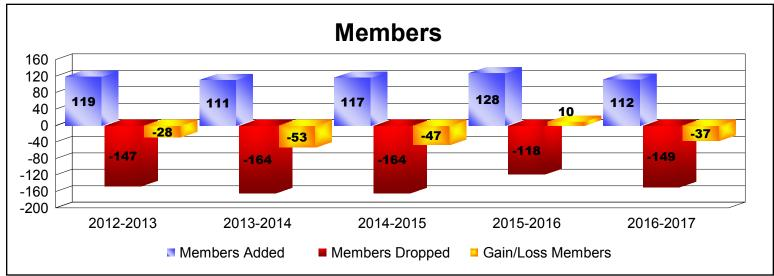
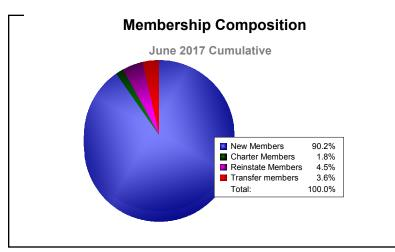
District 11 B2

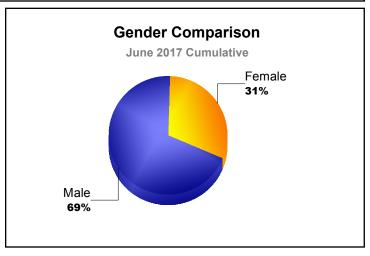
As of June 2017 Cumulative

Year	New Clubs	Dropped Clubs	Gain/ Loss Clubs	New Members	Charter Members	Reinstate Members	Transfer Members	Total Member Added	Total Members Dropped	Gain/ Loss Members
2012-2013	0	-2	-2	107	0	6	6	119	-147	-28
2013-2014	0	-1	-1	98	0	9	4	111	-164	-53
2014-2015	0	-1	-1	105	1	7	4	117	-164	-47
2015-2016	0	-1	-1	92	0	27	9	128	-118	10
2016-2017	0	-2	-2	101	2	5	4	112	-149	-37
Average	0	-1	-1	101	1	11	5	117	-148	-31









MBR0065 Page 1 of 1 7/21/2017 12:48:19PM